

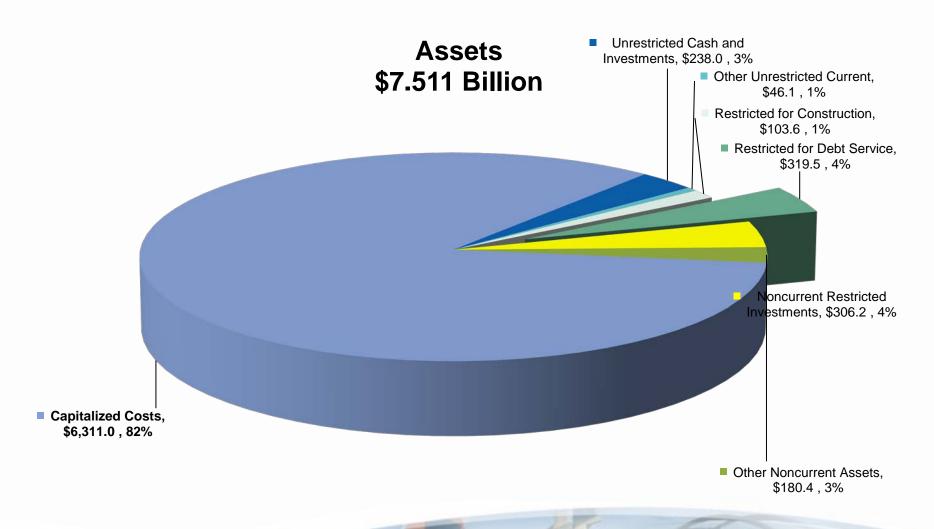
January 2012 Monthly Financial Report

Presented to: NTTA Board of Directors

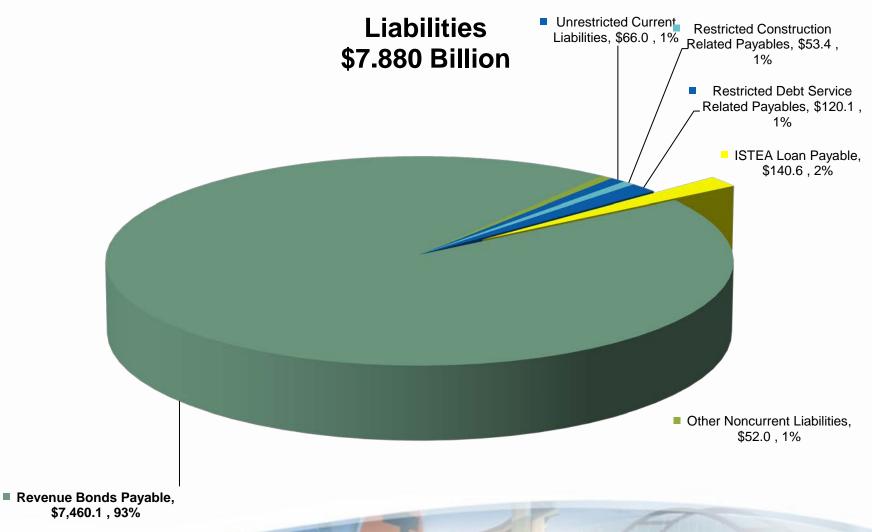
E. Ray Zies
Controller

March 21, 2012

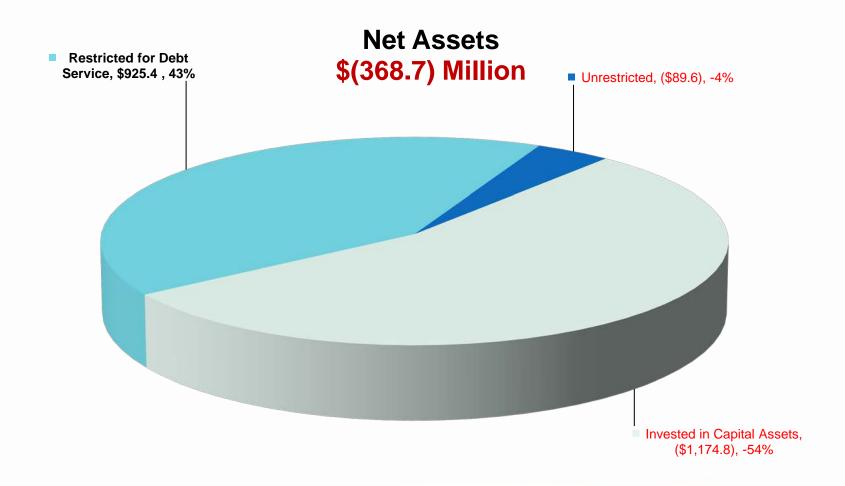
Statement of Net Assets – Pages 6-7



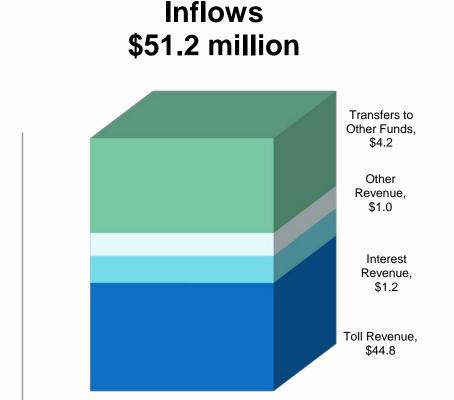
Statement of Net Assets – Pages 6-7

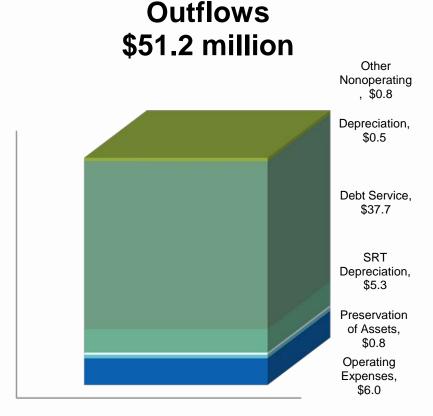


Statement of Net Assets – Pages 6-7



Statement of Changes in Net Assets – Pages 9-10





January Revenues AVI – 62% ZipCash – 38%

Revenues and Expenses (Page 13)

		Total		January	Variance
		2012	Budget	Actual	Over (under)
		Budget	To Date	To Date	Budget
Toll Revenues	\$				_
AVI (Actual Receipts)	T .	390,098,500	30,816,000	27,773,312	(3,042,688)
ZipCash (Invoiced)		60,474,100	4,443,800	17,043,519	12,599,719
Investment Income		9,000,000	750,000	757,192	7,192
Other Revenues		21,239,833	1,769,986	983,533	(786,453)
Total Revenues		480,812,433	37,779,786	46,557,556	8,777,770
Total Administrative Expenses		26,439,851	2,075,390	1,223,501	851,889
Total Operational Expenses		90,949,537	8,680,261	4,792,710	3,887,551
Total Expenses		117,389,388	10,755,651	6,016,211	4,739,440
Net Revenues Available					
For Debt Service		363,423,045	27,024,135	40,541,345	
Debt Service Coverage		1.50x		1.64x	
Debt Service Coverage 2011		1.63x			

2011
Accounts Receivable
Turnover 2.23 times
Average Collection
Period 163.7 days

Toll Receivable Analysis – Page 15

J		5			
		January			
		MTD		YTD	
Toll Receivable					
Beginning Balance, 01/01/12	\$	56,344,019	\$	56,344,019	
Invoices Processed		25,564,108	*	25,564,108	
Invoice Adjustments		(5,128,763)		(5,128,763)	
Invoice Payments		(2,441,018)		(2,441,018)	
Total Toll Receivable		74,338,346		74,338,346	
Allowance for Doubtful Accounts		(41,283,883)		(41,283,883)	
Net Toll Receivable		33,054,463		33,054,463	
Uninvoiced transactions as of Febru	ıary	/8, 2012		Matched	Matched
				Waiting	No Current
		Unmatched		Business Rules	Address
2012	\$	2,976,552		8,488,537	177,313
2011		25,346,974		10,431,599	2,290,981
2010		18,369,152		2,781,833	2,440,496
2009		5,448,792		1,581,299	699,552
2008		904,997		557,882	134,313
2007		387,254		312,644	52,550
	\$	53,433,721		24,153,794	5,795,205

Toll Receivable Agi	ng Report	ZipCash		Violations	Total
			4		
Current	\$	33,470,174	\$	4,460,935	\$ 37,907,91
31-60 Days		497,328		281,948	779,27
61-90 Days		2,536,815		1,568,867	4,105,682
91-120 Days		649		1,646,032	1,646,68
Over 120 Days		1,220		29,897,571	29,898,79
	\$	36,506,186	\$	37,855,353	\$ 74,338,34

Toll Revenue and Traffic Analysis (Page 14)

	January		Change From		January		Increase
	2012		Previous		2011		or (Decrease)
	Transactions		Month		Transactions		From 2011
Two-axle vehicles	45,841,817		0		38,935,525		6,906,292
Multi-axle vehicles	703,983		0		562,077		141,906
Non-revenues vehicles	174,995		0		162,145		12,850
Total vehicles	46,720,795	•	0		39,659,747		7,061,048
	CDM Smith		Janı	uary 20	012		
	Projection		YTD Projected		YTD Actual		
	Annual		Transactions		Transactions		
AVI	441,286,500	80%	34,959,100		34,727,469	75%	
ZipCash	111,508,700	20%	8,820,700	20%	11,818,331	25%	
Total Transactions	552,795,200		43,779,800		46,545,800		

Statement of Net Assets (Pages 6-7)

			Change From
			Previous
	January	December	Month
Assets			
Cash - Unrestricted	\$ 44,515,559	\$ 15,877,248	\$ 28,638,311
Investments - Unrestricted	193,565,653	227,469,674	(33,904,021)
Accounts Receivable - Net of Allowance	33,153,652	20,621,519	12,532,133
Other Unrestricted	12,897,165	13,345,211	(448,046)
Cash - Restricted	(555,789)	1,225,435	(1,781,224)
Investments - Restricted	423,011,429	575,488,833	(152,477,404)
Other Restricted	1,018,141	5,863,428	(4,845,287)
Noncurrent Investments	306,187,021	326,950,673	(20,763,652)
Other Noncurrent Assets	180,374,237	245,011,948	(64,637,711)
Capitalized Costs	6,316,937,836	6,311,008,217	5,929,619
Total	7,511,104,904	7,742,862,186	(231,757,282)

• Statement of Net Assets (Pages 6-7)

				П	Change From
				П	Previous
	January		December		Month
Liabilities					
Current Unrestricted Assets	\$ 66,018,300	\$	57,846,042	\$	(8,172,258)
Restricted for Construction	9,536,458		9,370,586	П	(165,872)
Restricted for Debt Service	63,848,392		217,107,920	П	153,259,528
Commercial Paper Notes Payable	56,300,000		56,300,000	П	0
Other Restricted	43,849,556		43,958,270	П	108,714
ISTEA Loan Payable	140,607,305		140,607,305	П	0
Revenue Bonds Payable	7,447,599,209		7,460,106,666	П	12,507,457
Other noncurrent Liabilities	52,039,280		53,092,010	П	1,052,730
Total	7,879,798,500	_	8,038,388,799		158,590,299
Net Assets		+		Н	
Invested in Capital Assets	(1,174,819,180)		(1,127,774,458)	П	(47,044,722)
Restricted	895,741,909		925,853,169		(30,111,260)
Unrestricted	(89,616,325)		(93,605,323)		3,988,998
Total	\$ (368,693,596)	2	(295,526,612)		(73,166,984)

Feasibility Study Fund (Page 19) Deferred Study Costs


Projects	Accumulated As of Dec 31,2011	Current Year	Accumulated As of January 31, 2012
Trinity Tollway	374,328	-	374,328
DNT- 380 Interchange	285,767	-	285,767
DNT Extension Phases 4	3,659,925	-	3,659,925
DNT Ext Phase 5	3,466,661	-	3,466,661
PGBT EE	117,156	4,022	121,178
SH 360	5,457,487	-	5,457,487
SWP TXDOT	4,840,820	235,213	5,076,033
Trinity Pkwy	33,104,784	-	33,104,784
PGBT WE	-	-	-
NCTCOG	848,892	-	848,892
SH 170 - Alliance Gateway	4,114,697	9,576	4,124,273
Capital Planning Model	364,329	-	364,329
Collin/Grayson Corridor	175,712	-	175,712
Future Bond Issue Planning	336,519	-	336,519
State Highway 183 Managed Lanes	901,486	-	901,486
Denton County Corridor	7,857	-	7,857
Loop 9	32,530	-	32,530
IH 35E Managed Lanes	51,639	-	51,639
Grand Total	58,140,587	248,811	58,389,398

- Special Projects System
 - On the State of Texas Fiscal Year (September through August)
 - Toll revenues of \$3.1 million versus a projection of \$3.2 million
 - Total revenues of \$3.6 million versus a budget of \$4.0 million
 - Expenses of \$2.0 million versus a budget of \$2.8 million

Special Projects System Toll Receivable Analysis (Page 11)

		December		January		
		YTD	П	MTD	П	YTD
Toll Receivable						
Beginning Balance, Sept 1, 2011	\$	6,049,673	\$	6,235,074	\$	6,049,673
Invoiced						
ZipCash		1,119,309		573,802	*	1,693,111
Violations		161,073		101,854		262,927
Adjustments		(445,547)		(361,740)		(807,287)
Invoice Payments						
ZipCash		(161,328)		(186,339)		(347,667)
Violations		(9,960)		(9,477)		(19,437)
Total Toll Receivable		6,713,220	_	6,353,174		6,831,320
Allowance for Doubtful Accounts		(478,146)		0		(478,146)
Net Toll Receivable		6,235,074	-	6,353,174		6,353,174
* 10.71% of the transactions invoiced	in Jar	nuary are January t	ran	sactions		

Questions?



The mission of the North Texas Tollway Authority is to enhance mobility through responsible and innovative tolling solutions.